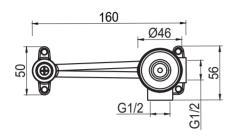
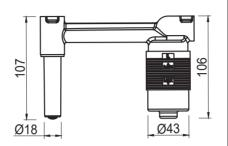
BELLAVISTA®

LKE Wall-Spout Combo

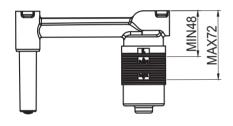
Product Code: WB-LKE-BDY (BODY ONLY)

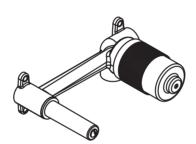




FEATURES

- CITEC cartridge
- Solid brass
- Universal Body
- Standard 1/2" BSP thread
- Flow rate 26L p/m (at 3 bar)





FINISHES AVAILABLE

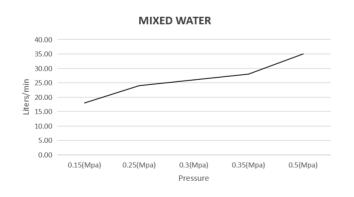


Brass

WELS

WaterMark Approved WELS Not Applicable

FLOW RATE GRAPH



CARE & MAINTAINANCE

- Please inspect product for any defects prior to installation.
- Clean using a mild detergent and warm water, rinse and dry with a soft cloth.
- Do not use harsh detergents, citrus based cleaners, or abrasive cleaners on this product.
- Any form of tools will damage this product, do not apply directly to product.
- Do not use acid based cleaning products on this product.
- Refer to the installation manual for correct installation.



Proudly designed by Bella Vista in Australia

www.bella-vista.au Email: sales@bella-vista.net.au

For product manual, warranty or terms and conditions, Please visit our website. Thank you for choosing Bella-visa.